VERDANT HEALTH COMMISSION PUBLIC HOSPITAL DISTRICT NO. 2 OF SNOHOMISH COUNTY, WASHINGTON **BOARD OF COMMISSIONERS** Regular Meeting AGENDA

May 25, 2022 8:00 a.m. to 10:00 a.m.

The public can participate in person at the Verdant Community Wellness Center or join via Zoom by visiting <u>https://us02web.zoom.us/j/81877444580</u> Meeting ID: 818 7744 4580 or the call-in number is 253-215-8782.

	<u>ACTION</u>	TIME	<u>PAGE</u>
A. Call to Order		8:00	
B. Approval of Minutes1. April 27, 2022 Board Meeting	Action	8:03	2
C. Public Comments (limit 3 minutes per speaker)	Information	8:04	
 D. Superintendent Report Verdant Operations Community Outreach Update Presentation: Cherry Cayabyab, KAYA Strategik: Verdant's DEI Action Plan Commissioner Comments 	Information Information Information	8:10 8:15 8:30	
E. Executive Committee Report	Information	8:55	
 F. Finance Committee Report 1. Review financial statements & cash activity 2. Authorization of payments of vouchers and payroll 	Information Action	8:57 9:07	9 17
 G. Program Committee Report 1. Conflicts of Interest 2. Grant Modification Requests 3. COVID-19 Grant Requests 4. Grant Contract Start Date Standardization 	Information Action Action Action	9:10	19
H. Adjournment		10:00	

PUBLIC HOSPITAL DISTRICT NO. 2 OF SNOHOMISH COUNTY, WASHINGTON VERDANT HEALTH COMMISSION

BOARD OF COMMISSIONERS

Regular Meeting Hybrid: In-Person at Verdant Community Wellness Center and via Zoom April 27, 2022 8:00 a.m.-10:00 a.m.

- CommissionersJim Distelhorst, MD, PresidentPresentKarianna Wilson, SecretaryDeana Knutsen, CommissionerCarolyn Brennan, CommissionerBob Knowles, Commissioner
- StaffDr. Lisa Edwards, Superintendent
Nancy Budd, MSW, Community Social Worker
Riene Simpson, Director of Finance
Zoe Reese, MPA, Director of Community Impact & Grantmaking
Kaysi Kelly, Executive Assistant/Office Manager
Maggie Konstanski, Grants Manager
Kirk Mathis, Digital Marketing & Communications Manager
Monika Star, Wellness Center AssistantGuestsEric Lowell, MRSC
- **Call to Order** The regular meeting of the Board of Commissioners of Public Hospital District No. 2, Snohomish County, was called to order at 8:00 a.m. by President Distelhorst.
- Welcome New
Verdant TeamDr. Edwards provided a brief welcome of Verdant's two new
staff members, Kirk Mathis, Digital Marketing &
Communications Manager, and Maggie Konstanski, Grants
Manager. They joined the Verdant team in mid-April.

Approval of Motion was made by Commissioner Brennan, seconded by Commissioner Wilson and passed unanimously to approve the minutes of the regular Board Meeting on, March 23, 2022. (E:33:22)

Public Comments None.

Superintendent Report:	
Verdant Operations Update	Dr. Edwards provided an update on Verdant operations and outreach. The team is working through some of the technical aspects of utilizing a hybrid class setup going forward in June.

Commissioners Meeting April 27, 2022 Allowing a hybrid meeting option will be a required component of monthly Board meetings starting in June. Saturdays in May are already booked up at the Verdant Community Wellness Center Community Ms. Reese, MPA, and Ms. Konstanski are working on a diversity, **Outreach Update** equity, and inclusion workshop series to provide training opportunities for some of our partners on how to better deliver their services to an increasingly diverse population. Verdant's Community Social Worker, Ms. Nancy Budd, MSW, is offering multiple behavioral health trainings for providers in the coming months. Presentation: Ms. Huber provided a brief presentation of her efforts in the Sandra Huber, community to provides services to diverse populations. Community (E:34:22) She showed a few graphics from the U.S. Census Bureau and Kaiser Permanente's recently completed Health Engagement Manager of assessment data which broke down the racial and ethnic Verdant populations and healthcare disparities in Snohomish County. Commissioner Brennen asked about the model for the Mental Health Matters peer navigators. Commissioner Knutsen thanked Ms. Huber for her work navigating the changing needs of the community. Executive President Distelhorst reported that the Executive Committee **Committee Report** met on Monday, April 11, 2022 to review the agenda for the April 27, 2022 board meeting. No action was taken at this time. Finance The Finance Committee met on April 14, 2022 to review warrants and resolutions for the April 27th board meeting. Committee **Report:** Mr. Lowell provided his list of eight recommendations to the **Presentation: Eric** Lowell, MRSC Board to increase efficiency of Verdant's financial operations and better meet the needs of a public agency. (E: 35:22) From these eight recommendations, Mr. Lowell further detailed four priority areas Verdant should consider, which included (1) addressing payroll issues, (2) restructuring QuickBooks, (3) requiring two signatures for checks, and (4) adding a Finance Specialist position. The Finance Committee will put together a prioritization and timeline of the priority areas and bring to the May Board meeting. Commissioner Knutsen asked if Verdant should consider switching from the QuickBooks software and use another service. Mr. Lowell explained that switching accounting software would be around \$100k to implement. Ms. Simpson, CPA, recommended that before switching to a new accounting

	software, she would like to be able to scrub QuickBooks and see how Verdant can better utilize the software already in use. Commissioner Brennan agrees that Verdant should review the internal financial systems before we transition to a new accounting software.
	Commissioner Knutsen expressed concern about switching from GAAP to cash accounting principles since we still own the hospital and could potentially take over hospital operations again sometime in the future. Ms. Simpson, CPA, is comfortable using GAAP accounting while we get better systems in place.
	Commissioner Wilson reminded the Board that they have always utilized a Treasurer who is outside of the internal accounting department. She is not in favor of the idea of using Snohomish County Treasurer. Commissioner Knowles agreed and is not in favor also. Commissioner Wilson asked Verdant to bring a third option for the Treasurer role to the Board for further consideration.
	Commissioner Knutsen asked the Verdant team to provide a list of consultants and the services they provide, along with their rate of compensation. This will be provided at the May board meeting.
Review of Financial Statements	Ms. Simpson reviewed the financial statement and cash activity for March 2022 and noted any transactions out of the ordinary from the warrants payment list. (E:36:22) She explained to the Board that the large fluctuations in expenses compared to the previous period is due to approximately \$40k in payroll and payroll tax expenses which are due to be refunded back to Verdant because of a payroll error.
Authorization for payment of vouchers and payroll	Authorization for payment of vouchers and payroll: Warrant references A-C for payment in March 2022 in the amount of \$166,805.44, were presented for approval. (E:37:22) Motion was made by Commissioner Wilson, seconded by Commissioner Brennan and passed unanimously to approve the March warrants.
Resolution 2022:06 - Disposition of surplus assets from Swedish hospital	(R:2022:06) <i>Motion was made by Commissioner Wilson,</i> <i>seconded by Commissioner Brennan and passed</i> <i>unanimously to approve Resolution 2022:06.</i>

Commissioners Meeting April 27, 2022

Program Ms. Reese, MPA, provided an overview of program activity and Committee Report grantmaking for March 2022. (E:38:22)

Conflict of None. Interest

Approval of Ms. Reese, MPA, presented a draft of revised budget guidelines **Budget Renewal** for year 2 and year 3 grant renewal instructions. Guidelines Motion was made by Commissioner Knutsen, seconded by Commissioner Wilson and passed unanimously to accept the draft language as written.

Requests

Grant Modification Ms. Reese, MPA, presented two grant contract modifications for Board approval.

 Modifications to Contracts-for Review 	<u>~</u>

Agency	Program	Current Grant	Modification	Staff
		terms	Request	Recommendation
Cities of Edmonds, Lynnwood, MLT and YMCA and Cascade Swim Club.	3 rd Grade Drowning Prevention Program	12/2017-12/2022, invoice-based.	Transferring operation of Yost Pool from YMCA to Cascade Swim Club and including Dale Turner as an eligible site for voucher use.	Approve modification and new contracted partner as requested.
LETI	LETI Café	\$50,000 10/1/21-9/30/22	Move \$16,000 of awarded funds from personnel to subcontracting to support the contracted business development training outcome.	Approve modification as requested

Motion was made by Commissioner Wilson, seconded by Commissioner Brennan and passed unanimously to approve the grant modification request for the 3rd Grade Drowning Program.

Motion was made by Commissioner Knutsen, seconded by Commissioner Knowles and passed unanimously to approve the grant modification request for the LETI Cafe Program.

- **Re-Submitted** Ms. Reese, MPA, had provided a supplemental handout to **Grant Materials** Commissioners regarding the three grant requests below, in preparation of the Board meeting discussion.
 - a. Edmonds School District Move 60!

As part of the Q1 grant application review, Program Committee requested additional budget scenarios from Move60! that outlined several levels of funding and associated programmatic outcomes that would be supported. Edmonds School District provided four

scenarios. Program Committee reviewed the scenarios and wanted full Board discussion. The Board reviewed all scenarios and discussed longevity of funding provided todate, impact on ability to support other applications given the overall award size, and concern that Verdant had remained the sole funder of the program. Commissioner Knutsen voiced support for Scenario 4 if it included summer programming. Commissioner Wilson voiced support for Scenario 4 and was less concerned with summer programming but wanted to maintain core before/after school programming and voiced concern about the staffing model given the high administrative salary costs and wanting to see additional funders supporting the program. Commissioner Wilson made a motion to support Scenario 4 in the amount of \$388,075. A majority of the Board approved this funding. Commissioner Brennan voted nay, saying that she did not think any funding should be provided to the program. Commissioner Knowles was not present for the vote.

nt	COVID Grant Re	equests				
	Agency	Program	Contract	Amount	Description	Staff
			Duration	Requested		Recommendation
nt	Brain Energy Support Team (BEST)	Cognitive- Friendly Professional Trainings	4/1/22- 12/23/22	\$30,000	BEST seeks \$30,000 from the Verdant Health Commission to continue to build on the work done under previous funding through sharing consistent and cognitive- friendly messages about long COVID, self-care, mask recommendations, and all updates to mandates, vaccinations, and public activities/behaviors on our website, social media platforms, and general outreach activities.	Fund as requested
	Helping Hands Project Organization	ESD Crisis Support	4/1/22- 6/30/22	\$69,000	This program will serve student at the Edmonds School District who are experiencing housing insecurity, healthcare, and economic relief and are not eligible for other existing programs, usually due to family immigration status. 10 families to be provided rapid rehousing with a turnaround time of 90 days to get them permanently re-housed. This service will be provided in addition to food and medical. This is a pilot project, and its success would determine continuity. Received \$45,000 from Snohomish County to start program.	Fund as requested, if successful encourage multi- year proposal in July as well as connecting with other county funders.

COVID-19 Grant Requests

Total \$99,000

Commissioners Meeting April 27, 2022

b. Brain Energy Support Team (BEST) –
 Cognitive-Friendly Professional Trainings

 The Board understands this grant request of \$30k is to update their website but doesn't include details about additional outreach. *Motion was made by Commissioner Knutsen to vote, Commissioners opposed unanimously. Commissioner Knowles was not present for the vote.*

c. Helping Hands Project – ESD Crisis Support Motion was made by Commissioner Knutsen, seconded by Commissioner Wilson and passed unanimously to approve. Commissioner Knowles was not present for the vote.

Superintendent's Discretionary Ms. Reese, MPA, presented a new funding request from the Superintendent's discretionary budget. This program to engage culturally appropriate community partners to assist Verdant in gathering responses for a community needs survey will run from May-September 2022. The goal is to utilize these community partners to engage with their communities so we can capture unique responses from groups who might otherwise not respond to a community needs survey. Commissioner Brennan asked if we could have representation from non-funded partners to assist with the survey responses.

Agency	Program	Contract Duration	Amount	Status
Various	Community Feedback Sessions	May-August 2022	Up to \$15,000	In process: As part of our 2022 Review of Community Need, we plan to contract with a subset of community partners to provide funding for them to facilitate culturally appropriate conversations and outreach to support diverse responses to our community survey
		Total	\$15,000	Survey

Motion was made by Commissioner Knutsen, seconded by Commissioner Wilson and passed unanimously to approve.

- **Executive Session** 1. To consider the legal risks of a proposed action of the district.
 - 2. Consider the legal risks of potential litigation.

Executive Session was extended 5 minutes to 10:40am.

Open Session1. Authorization to award contract for Kruger Clinic roof
Replacement
Motion was made by Commissioner Wilson, seconded by
Commissioner Brennan and passed unanimously to
approve.

Commissioners Meeting April 27, 2022

Commissioner Comments	President Distelhorst spoke about how great it was to meet in person again and appreciates the staff's hard work. Commissioner Knutsen reiterated the well-done for the Verdant staff.
Adjournment	The meeting was adjourned at 10:43 a.m. by President Distelhorst.
ATTEST BY:	

President

Secretary

Balance Sheet As of December 31, 2021 and April 30,2022

ASSETS Current Assets Cash Balance 3.206.323 3.115.466 (90,857) 1 Cash Balance (89,972) (37,891) 21.081 Tenant Overpayments 3 Investments 55.089.936 54.148.971 (1,220,965) Prepaid Exponses & Others 65.161 37,659 (28.857) Prepaid Insurances, Payroll Tax Refunds, Prepaid Insurances, Payroll Tax			Note 1 Dec 31, 2021*	April 30,2022	\$ Change	Comments:
1 Cash Balance 3,206,323 3,115,466 (90,857) 2 Accounts Receivable (58,972) (37,891) 21,081 Tenant Overpayments 3 Investments 55,369,936 54,148,971 (1,220,965) Payden and Rygel/US Bank Custodial 4 Prepaid Expenses & Others 66,616 37,659 (28,857) (Erpeaid Insurances, Payroll Tax Refunds, 5 M&O Tax Levy Receivable 35,795 669,931 634,136 4 months x \$207k less payments received to date 6 Total Other Current Assets 56,619,598 57,934,137 (685,641) 8 Total Kixed Assets 19,234,605 19,204,372 (30,233) Total Kixed Assets 19,234,605 19,204,372 (30,233) Total Assets 100,466,781 99,276,912 (1,189,869) LIABILITIES & NET POSITION 1 Current Liabilities 1 1 Accounts Payable 234,537 57,018 (177,519) 1 Creat Cards (674) 1,206 1,700 Other Current Liabilities	ASSE	TS	20001,2021	, pm 00,2022	t enange	
2 Accounts Receivable Other Current Assets (58,972) (37,891) 21,081 Tenant Overpayments 3 Investments 55,369,936 54,148,971 (1,220,965) Paguid Insurances, Payroll Tax Refunds, 5 M&O Tax Levy Receivable 35,795 669,931 634,136 4 months x \$207k less payments received to date 6 Total Other Current Assets 56,615,695 (615,685) (474,175) Net of Accumulated Depreciation-Hospital and Verdant Assets 9 Total Other Assets 19,234,605 19,204,372 (30,233) Deferred Rent - Pavilion, Hospital & TI Assets 10 Accounts Payable 234,537 57,018 (177,519) Current Liabilities 11 Credit Cards (674) 1,026 1,700 Verdex accured at 4/30/22 - last PP in April PPE 4/16/22 12 Other Payable 234,537 57,018 (177,519) 1 12 Current Liabilities 04,910 918,088 13,178 1 12 Cuther Payable 30,221 54,232 24,011 1 13 Accrued Salar	C	urrent Assets				
Other Current Assets Description 3 Investments 55,369,936 54,148,971 (1,220,065) 4 Prepaid Expenses & Others 56,616 37,659 (28,857) 5 M&O Tax Levy Receivable 35,795 669,931 634,136 4 months x \$207k less payments received to date 6 Total Other Current Assets 55,472,247 54,856,562 (615,685) 7 Total Other Assets 22,612,579 22,138,404 (474,175) 9 Total Other Assets 22,612,579 22,138,404 (474,175) 9 Total Assets 19,204,372 (30,233) Deferred Rent - Pavilion, Hospital & TI Assets 7 Total Assets 100,466,781 99,276,912 (1,189,869) 11 Credit Cards (674) 1,026 1,700 0 Accrounts Payable 234,537 57,018 (177,519) 11 Credit Cards (674) 1,026 1,700 0 Accruad Salary & Benefits 30,221 54,232 20,904 12	1	Cash Balance	3,206,323	3,115,466	(90,857)	
3 Investments 55,369,936 54,148,971 (1,220,965) Payden and Rygel/US Bank Custodial 4 Prepaid Expenses & Others 56,516 37,659 (28,87) Prepaid Insurances, Payroll Tax Refunds, 5 M&O Tax Levy Receivable 35,795 669,931 634,136 4 months x \$207k less payments received to date 6 Total Other Current Assets 55,472,247 54,856,662 (615,685) 7 Total Current Assets 22,612,579 22,138,404 (474,175) 9 Total Other Assets 19,234,605 19,204,372 (30,233) Total Assets 100,466,781 99,276,912 (1,189,869) LLABILITIES & NET POSITION Liabilities 234,537 57,018 (177,519) 11 Credit Cards (674) 1,026 1,700 0 Accounts Payable 234,537 57,018 (177,519) 11 Credit Cards (674) 1,026 1,700 0 Accrued Salary & Benefits 30,221 54,232 24,011 12 Other Payables & Accruals 164,359 175,262 10,904 13	2	Accounts Receivable	(58,972)	(37,891)	21,081	Tenant Overpayments
4 Prepaid Expenses & Others 66,516 37,659 (28,857) Prepaid Insurances, Payroll Tax Refunds, 5 M&O Tax Levy Receivable 35,795 669,931 634,136 4 months x \$207k less payments received to date 6 Total Other Current Assets 55,472,247 54,856,562 (615,685) 4 months x \$207k less payments received to date 7 Total Current Assets 22,612,579 22,138,404 (474,175) Net of Accumulated Depreciation-Hospital and Verdant Assets 9 Total Other Assets 19,234,605 19,204,372 (30,233) Deferred Rent - Pavilion, Hospital & TI Assets 100,466,781 99,276,912 (1,189,869) 11 Assets Statistics 100,466,781 99,276,912 (1,189,869) 11 Credit Cards (674) 1,026 1,700 10 Swedish Hospital and Clinics May rents paid in April 12 Other Payables & Accruals 164,359 175,262 10,904 12 2 full weeks accrued at 4/30/22 - last PP in April PE 4/16/22 Reserve and accrued expenses for self funded L&F. Reserve is currently under review with Administrator for reduction 2 active claims remain 14		Other Current Assets	-			
5 M&O Tax Levy Receivable 35,795 669,931 634,136 4 months x \$207k less payments received to date 6 Total Other Current Assets 58,619,598 57,934,137 (685,461) 8 Total Fixed Assets 22,612,579 22,138,404 (474,175) 9 Total Other Assets 19,204,605 19,204,372 (30,233) Total Assets 100,466,781 99,276,912 (1,189,869) 10 Accounts Payable 234,537 57,018 (177,519) 11 Credit Cards (674) 1,026 1,700 Other Current Liabilities 904,910 918,088 13,178 Swedish Hospital and Clinics May rents paid in April 12 Other Payables & Accruals 164,359 175,262 10,904 13 Accrued Salary & Benefits 30,221 54,232 24,011 2full weeks accrued at 4/30/22 - last PP in April PPE 4/16/22 Reserve and accrued expenses for self funded L&I- Reserve is currently under review with Administrator for reduction 2 active claims remain 126,084 126,286 202 14 15 Total Other Current Liabilities 1,225,574 1,273,868 48,294	3		, ,	, ,	()	
6 Total Other Current Assets 55,472,247 54,856,662 (615,685) 7 Total Current Assets 58,819,598 57,934,137 (685,461) 8 Total Assets 22,612,579 22,138,404 (474,175) Net of Accumulated Depreciation-Hospital and Verdant Assets 9 Total Other Assets 19,234,605 19,204,372 (30,233) Deferred Rent - Pavilion, Hospital & TI Assets Total Assets 100,466,781 99,276,912 (1,189,869) Deferred Rent - Pavilion, Hospital & TI Assets LIABILITIES & NET POSITION Liabilities (674) 1,026 1,700 Other Current Liabilities - - - - 10 Accounts Payable 234,537 57,018 (177,519) - 11 Credit Cards (674) 1,026 1,700 - 0ther Payables & Accruals 164,359 175,262 10.904 2 2 full weeks accrued at 4/30/22 - last PP in April PPE 4/16/22 Reserve and accrued expenses for self funded L&I Reserve is currently under review with Administrator for reduction 2 active claims remain 14 15 <	4	Prepaid Expenses & Others	66,516	37,659	(28,857)	Prepaid Insurances, Payroll Tax Refunds,
7 Total Current Assets 58,619,598 57,934,137 (685,611) 8 Total Fixed Assets 22,612,579 22,138,404 (474,175) 9 Total Other Assets 19,234,605 19,204,372 (30,233) Total Assets 100,466,781 99,276,912 (1,189,869) LIABILITIES & NET POSITION Liabilities Current Liabilities 234,537 57,018 (177,519) 10 Accounts Payable 234,537 57,018 (177,519) 11 Credit Cards (674) 1,026 1,700 Other Current Liabilities - - - 12 Other Payables & Accruals 164,359 175,262 10,904 13 Accrued Salary & Benefits 30,221 54,232 24,011 14 12 126,084 126,286 202 202 14 14 1,225,574 1,227,378 48,294 48,294 16 Total Liabilities 1,459,437 1,331,912 (127,525) 127,525	5	M&O Tax Levy Receivable	35,795	669,931	634,136	4 months x \$207k less payments received to date
8 Total Fixed Assets 22,612,579 22,138,404 (474,175) 9 Total Other Assets 19,234,605 19,204,372 (30,233) Total Assets 100,466,781 99,276,912 (1,189,869) LIABILITIES & NET POSITION Liabilities 100,466,781 99,276,912 (1,189,869) Current Liabilities 0 Accounts Payable 234,537 57,018 (177,519) 11 Credit Cards (674) 1,026 1,700 0 0 Other Current Liabilities - - 1 1 5 100,466,781 916,088 13,178 Swedish Hospital and Clinics May rents paid in April 12 Other Payables & Accruals 164,359 175,262 10,904 2 2 10 13 Accrued Salary & Benefits 30,221 54,232 24,011 2 12 Ill weeks accrued at 4/30/22 - last PP in April PPE 4/16/22 Reserve and accrued expenses for self funded L&I- Reserve is currently under review with Administrator for reduction 2 active claims remain 14 15 Total Other Current Liabilities 1,225,574 1,273,868 48,294 48,294 1 16 Total Liabilities 1,459,437 1,331,912 (127,5	6	Total Other Current Assets	55,472,247	54,856,562	(615,685)	
9 Total Other Assets 19,234,605 19,204,372 (30,233) Deferred Rent - Pavilion, Hospital & Ti Assets Total Assets 100,466,781 99,276,912 (1,189,869) Deferred Rent - Pavilion, Hospital & Ti Assets LIABILITIES & NET POSITION Liabilities 100,466,781 99,276,912 (1,189,869) Deferred Rent - Pavilion, Hospital & Ti Assets LIABILITIES & NET POSITION Liabilities 234,537 57,018 (177,519) (177,519) 10 Accounts Payable 234,537 57,018 (177,519) (177,519) 11 Credit Cards (674) 1,026 1,700 Swedish Hospital and Clinics May rents paid in April 12 Other Payables & Accruals 164,359 175,262 10,904 13 Accrued Salary & Benefits 30,221 54,232 24,011 Z full weeks accrued at 4/30/22 - last PP in April PPE 4/16/22 Reserve and accrued expenses for self funded L&I- Reserve is currently under review with Administrator for reduction 2 active claims remain 14 1,225,574 1,273,868 48,294 14 Estimated Self-Insured Liabilities 1,459,437 1,331,912 (127,525) Image: Second accrue and accrue	7 T	otal Current Assets	58,619,598	57,934,137	(685,461)	
Total Assets100,466,78199,276,912(1,189,869)LIABILITIES & NET POSITION LiabilitiesCurrent Liabilities10Accounts Payable234,53757,018(177,519)11Credit Cards(674)1,0261,700Other Current LiabilitiesTenant Prepaid Rents904,910918,08813,17812Other Payables & Accruals164,359175,26210,90413Accrued Salary & Benefits30,22154,23224,011Estimated Self-Insured Liability126,084126,2862021415Total Other Current Liabilities1,225,5741,273,86816Total Liabilities1,459,4371,331,912(127,525)	8 T	otal Fixed Assets	22,612,579	22,138,404	(474,175)	Net of Accumulated Depreciation-Hospital and Verdant Assets
LIABILITIES & NET POSITION Liabilities Current Liabilities 10 Accounts Payable 234,537 57,018 (177,519) 11 Credit Cards (674) 1,026 1,700 Other Current Liabilities - Tenant Prepaid Rents 904,910 918,088 13,178 12 Other Payables & Accruals 164,359 175,262 10,904 13 Accrued Salary & Benefits 30,221 54,232 24,011 Estimated Self-Insured Liability 126,084 126,286 202 14 15 Total Other Current Liabilities 1,225,574 1,273,868 48,294 16 Total Liabilities 1,459,437 1,331,912 (127,525)	9 T	otal Other Assets	19,234,605	19,204,372	(30,233)	Deferred Rent - Pavilion, Hospital & TI Assets
Liabilities Current Liabilities 10 Accounts Payable 234,537 57,018 (177,519) 11 Credit Cards (674) 1,026 1,700 Other Current Liabilities - Tenant Prepaid Rents 904,910 918,088 13,178 2 Other Payables & Accruals 164,359 175,262 10,904 13 Accrued Salary & Benefits 30,221 54,232 24,011 2 full weeks accrued at 4/30/22 - last PP in April PPE 4/16/22 Reserve and accrued expenses for self funded L&I- Reserve is currently under review with Administrator for reduction 2 active claims remain 15 Total Other Current Liabilities 1,225,574 1,273,868 48,294 16 Total Liabilities 1,459,437 1,331,912 (127,525)	Total	Assets	100,466,781	99,276,912	(1,189,869)	
11 Credit Cards (674) 1,026 1,700 Other Current Liabilities - - - Tenant Prepaid Rents 904,910 918,088 13,178 12 Other Payables & Accruals 164,359 175,262 10,904 13 Accrued Salary & Benefits 30,221 54,232 24,011 2 full weeks accrued at 4/30/22 - last PP in April PPE 4/16/22 Reserve and accrued expenses for self funded L&I- Reserve is currently under review with Administrator for reduction 2 active claims remain 14 15 Total Other Current Liabilities 1,225,574 1,273,868 48,294 16 Total Liabilities 1,459,437 1,331,912 (127,525) 127,525)	L	iabilities Current Liabilities	224 527	57 019	(177 510)	
Other Current LiabilitiesTenant Prepaid Rents904,910918,08813,17812Other Payables & Accruals164,359175,26210,90413Accrued Salary & Benefits30,22154,23224,0112 full weeks accrued at 4/30/22 - last PP in April PPE 4/16/22Estimated Self-Insured Liability126,084126,286202currently under review with Administrator for reduction 2 active claims remain1415Total Other Current Liabilities1,225,5741,273,86848,29416Total Liabilities1,459,4371,331,912(127,525)		2	,	,	(, , ,	
Tenant Prepaid Rents904,910918,08813,178Swedish Hospital and Clinics May rents paid in April12Other Payables & Accruals164,359175,26210,90413Accrued Salary & Benefits30,22154,23224,0112 full weeks accrued at 4/30/22 - last PP in April PPE 4/16/2214Estimated Self-Insured Liability126,084126,286202currently under review with Administrator for reduction 2 active claims remain15Total Other Current Liabilities1,225,5741,273,86848,29416Total Liabilities1,459,4371,331,912(127,525)			(074)	1,020	1,700	
12 Other Payables & Accruals 164,359 175,262 10,904 13 Accrued Salary & Benefits 30,221 54,232 24,011 2 full weeks accrued at 4/30/22 - last PP in April PPE 4/16/22 Reserve and accrued expenses for self funded L&I- Reserve is currently under review with Administrator for reduction 2 active claims 14 126,084 126,286 202 14 125,574 1,273,868 48,294 16 Total Other Current Liabilities 1,459,437 1,331,912 (127,525)			904 910	918 088	13 178	Swedish Hospital and Clinics May rents paid in April
13 Accrued Salary & Benefits 30,221 54,232 24,011 2 full weeks accrued at 4/30/22 - last PP in April PPE 4/16/22 Estimated Self-Insured Liability 126,084 126,286 202 currently under review with Administrator for reduction 2 active claims remain 14 15 Total Other Current Liabilities 1,225,574 1,273,868 48,294 16 Total Liabilities 1,459,437 1,331,912 (127,525)	12	•	· ·	,	,	
Estimated Self-Insured Liability126,084126,286202currently under review with Administrator for reduction 2 active claims remain14 15Total Other Current Liabilities1,225,5741,273,86848,29416Total Liabilities1,459,4371,331,912(127,525)	13	Accrued Salary & Benefits	30,221	54,232	24,011	2 full weeks accrued at 4/30/22 - last PP in April PPE 4/16/22
14 remain 15 Total Other Current Liabilities 1,225,574 1,273,868 48,294 16 Total Liabilities 1,459,437 1,331,912 (127,525)						Reserve and accrued expenses for self funded L&I- Reserve is
15 Total Other Current Liabilities 1,225,574 1,273,868 48,294 16 Total Liabilities 1,459,437 1,331,912 (127,525)		Estimated Self-Insured Liability	126,084	126,286	202	,
1,459,437 1,331,912 (127,525)						remain
			1,225,574	1,273,868	48,294	
17 Equity 99,007,344 97,945,000 (1,062,344) Change = CY22 YTD Net Income/(Loss) 4/30/2022	16 ^T	otal Liabilities	1,459,437	1,331,912	(127,525)	
	17 ^E	quity	99,007,344	97,945,000	(1,062,344)	Change = CY22 YTD Net Income/(Loss) 4/30/2022
Total Liabilities and Equity 100,466,781 99,276,912 (1,189,870)	Total	Liabilities and Equity	100,466,781	99,276,912	(1,189,870)	

Note 1:

Adjustments to 12/31/21 balance pre audit; all updates will be reported at June committee meeting upon completion of audit Accounts impacted: accrued expenses, deferred rent, levy receivable, depreciation, prepaids

Statement of Income-Actual v Budget Month and YTD Ending April 30, 2022

		April Actual	April Budget	Fav/(Unfav)	YTD Actual	YTD Budget	Fav/(Unfav)	
1	INCOME							
2	Operating Revenue	958,964	959,061	(97)	3,823,326	3,844,300	(20,974)	
3	EXPENSES							
4	Operating Expenses	296,383	256,729	(39,654)	914,656	916,615	1,960	
6	Program Expenses	860,006	838,366	(21,640)	3,079,657	3,661,465	581,808	timing
5	Depreciation Expense	118,944	116,457	(2,487)	475,776	466,448	(9,328)	
7	TOTAL EXPENSES	1,275,333	1,211,553	(63,780)	4,470,089	5,044,528	574,439	
	OPERATING INCOME/(LOSS)	(316,369)	(252,492)	(63,877)	(646,763)	(1,200,228)	553,466	
8	OTHER INCOME/(EXPENSE)							
9	Levy, SI, Investments	(37,483)	235,000	(272,483)	(415,590)	940,000	(1,355,590)	
10	NET INCOME/(LOSS)	(353,852)	(17,492)	(336,360)	(1,062,353)	(260,228)	(802,125)	
		x	х		х	х		

Notes Month and YTD Ending April 30, 2022

Kruger Clinic-

One Kruger Tenant vacated at the end of February , leaving two suites (#110 ;2025 SF & 270; 497 SF) currently open and marketed by the property manager. Suite 110 was budgeted for the full year, explains \$15k of revenue variance. Estimated Monthly Revenue-Vacant Suites: \$9,048. including CAM and LH taxes

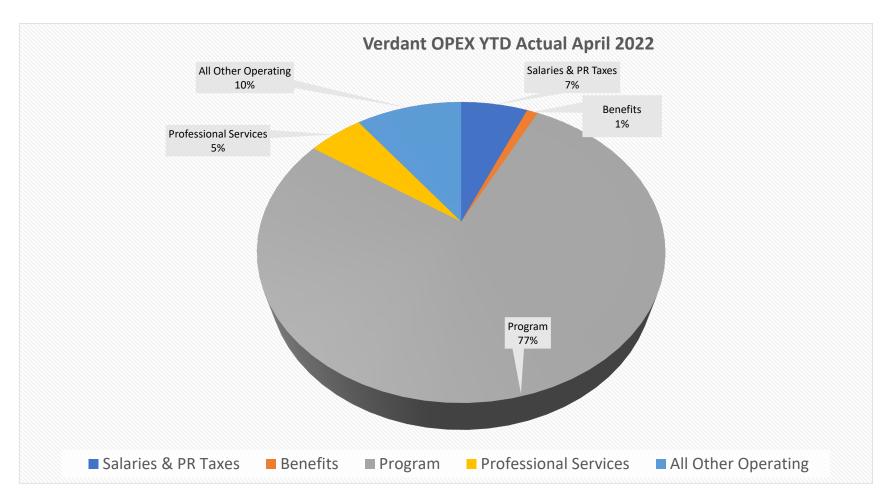
Kruguer Clinic Security Patrol Expenses-retroactive billing form Allied Security December 10, 21 through March 3, 22 24x7 patrol \$75k , 14 weeks, average of \$5300 per week, unbudgeted. Still awaiting March - April invoices from property manager.

Program Payments-

2022 Community Program Grants Budgeted \$9,000,000. Community payments through 4/30/2022 \$2,920,311 or 32% of budget. Internal programs budgeted at \$340,095 payments to date \$31,375 or 9% of budget. Covid-Superintendent Discretionary Budgeted \$100,000 paid out \$77,320 or 77% of budget. BHC Budgeted at \$417,750 , payments to date \$107,750 as of 4/30/22, or 25% of budget. CHART-- 50% of budget payment of \$50,650 paid in April. The favorable variance against budget is a timing issue. Program payments were budgeted straight line for the year.

Investments-

Interest and Dividends on Investments for April total \$30,763, realized losses were <\$12,400>, unrealized losses <\$262,432> YTD returns are \$126,797 in interest and dividends, Realized losses of <\$62,621> and Unrealized Losses of <\$1,285,141>. * Investment gains and losses are not budgeted.



*Professional Services include-Legal, Accounting and Audit, Investment Management, HR Services, IT Services, Special Consulting Projects (DEI etc.) *Expenses and grant payments vary from month to month. The % for grant funding will fluctuate based on timing. As awards are added with each quarterly cycle grant payments will increase moving the percentage back to 80% plus.

*All other operating includes repairs and maintenance, business taxes, Utilities, Supplies, Insurances, Computer and office supplies, Marketing and and communication costs

Exlcudes Depreciation Expense

Public Hospital District #2, Snohomish County-Warrants Processed Month of April 2022

Date	Num	Name	Amount	Ref	Purpose
Narrant Payments					
02 · Wells Warrant Acct	*2717				
04/06/2022	15467	Wells Fargo	464.96		Wells Fargo CC - 7/19/2021 - 8/20/2021
04/06/2022	15468	Wells Fargo	4,683.40		7-20-21 - 8-20-21 Statement Balance
04/06/2022	15447	James Pierce	273.95		Client DSHS pmt
04/06/2022	15448	Annika Sahota	1,149.75		MC1018 Promotora Services (SaludRx, MHM, CBHC)
04/06/2022	15449	Armstrong Services	1,467.82		Inv 10666 Janitorial
04/06/2022	15450	Assn. of Addiction Programs	300.00		Registration for Annual AAP Conference
04/06/2022	15451	Christy Goff Nutrition	407.59		WC 358 - Cooking Demo 3/23: Dairy Free
04/06/2022	15452	City of Lynnwood	26,000.00		Award 284B-2 Swim Voucher Inv #17451, 17660, 17452
04/06/2022	15453	Comcast - Acct # 8498310221378586	314.41		8498 31 022 1378586
04/06/2022	15454	Commercial Property Maintenance, Inc.	724.88		Building Engineer Services 3/12/22
04/06/2022	15455	Consolidated Landscape Maintenance, Inc.	441.30		Landscaping April 2022
04/06/2022	15456	Dynamic Computing, Inc.	4,899.16		April network admin, 2 new employee set ups, recurring software
04/06/2022	15457	Eberle Vivian	4,670.81		2Q 22 Self Insurance Work Comp Claims Administration
04/06/2022	15458	ELTEC Systems, LLC	319.90		April 2022 Elevator Maintenance
04/06/2022	15459	Puget Sound Energy	35.87		Natural Gas - Account number 220025094198
04/06/2022	15460	Robert Half	7,075.25		WE 4/1/22 and 4/8/22 accounting services
04/06/2022	15461	Sound Dietitians LLC	2,447.23		Nutrician Program Services
04/06/2022	15462	WA State Department of Retirement Systems	25.00		Old Age Survivor Benefit - 2021-self insured
04/06/2022	15463	Waste Management	156.03		March 2022 - Acct number 14-46330-13003
04/06/2022	15464	Puget Sound Energy	62.22		Natural Gas - Account number 220001924632
04/06/2022	15465	Waste Management	378.02		March 2022 - Acct number 14-46467-83003
04/06/2022	15466	Snohomish County PUD	1,141.97		Electricity - Acct number 205299316
04/08/2022	15469	Allied Dermatology Partners	7,595.38		Refund March rent check received-vacated 2/28/22
04/15/2022	15470	All City Fence Co.	337.82		April 2022 Fence Rental
04/15/2022	15471	Allstream	58.98		Account #1299089 4/3/22 - 5/2/22
04/15/2022	15472	City of Mountlake Terrace	1,360.00		Award A284- Swim Lessons January-March 2022
04/15/2022	15473	Community Foundation of Snohomish Cnty	6,500.00		Training/Technical Assistance for VPR Workshop
04/15/2022	15474	Consolidated Press LLC	12,352.20		Printing and mail prep of Winter 2021 Canopy
04/15/2022	15475	Daniella Valeska Ochoa	900.00		MC 1016 Salud Rx Program with Food & Vegetable vouchers, Jan 2022
04/15/2022	15476	Dynamic Computing, Inc.	1,472.41		IT Consulting Services
04/15/2022	15477	Robert Half	3,776.50		Filo Fajardo (Finance Dept.) week ending 4/1/22, 41 Hours
04/15/2022	15478	Safeway	2,540.00		Food Insecurity Nutrition Incentive - March 2022
04/15/2022	15479	The Extra Step, LLC	50,650.00		Phase 2 payment for CHART Leadership Program pilot-Program Payment
04/15/2022	15480	TK Consulting	9,112.50		March 2022
04/15/2022	15481	Comcast - Acct # 933676367	763.64		4/1/22 - 4/30/22
04/15/2022	15482	Commercial Property Maintenance, Inc.	499.64		Building engineers Verdant WC
04/15/2022	15483	Payden & Rygel	9,148.00		3/1/2022 - 3/31/2022 Investment Advisory Services
04/15/2022	15484	Robert Half	4,049.50		Filo Fajardo (Finance Dept.) week ending 4/8/22, 43 Hours
04/15/2022	15485	SnoKing Youth Club	2,500.00		Event Sponsorship - Regional Soccer Tournament
04/15/2022	15486	Sound Publishing, Inc.	1,648.00		Website Advertising: Everett Daily Herald- March 2022
04/15/2022	15487	Staples	627.57		3/11/2022 - 4/8/2022
04/15/2022	15488	Verizon	139.49		3/2/22-4/1/22 phone charges LE, NB, Mktng

Public Hospital District #2, Snohomish County-Warrants Processed Month of April 2022

Date	Num	Name	Amount Re	ef _	Purpose
04/28/2022	15490	Canon Financial Services, Inc.	575.70	С	Contract #: 852451-1 Copier Lease April 2022
04/28/2022	15491	Comcast - Acct # 905447969	572.53	9	05447969
04/28/2022	15492	Quadient Finance USA Inc.	120.00	Р	Postage, closing date 4/11/22
04/28/2022	15493	Seattle Food Nut	425.13	W	VC 356 - Nutrition Programming - Virtual cooking demo: 4.20.22
Total 1002 · Wells Warra	ant Acct *2717		175,164.51 A		
1004 · Wells Kruger Clin	nic Acct *7265				
04/04/2022	C1140	Coast Property Management	3,000.00	А	Apr 2022 management fee
04/07/2022	C1141	Armstrong Services	8,628.00		anitorial Services Kruger Clinic
04/07/2022	C1142	Camden Gardens, Inc.	3,962.78		andscaping
04/07/2022	C1143	Cochran, Inc.	4,277.07		meclock and parking lot lamps
04/07/2022	C1144	Guardian Security Systems, Inc.	44.20		ire telephone monitoring service
04/14/2022	C1145	Republic Services	1,891.83	Μ	/ar 22 garbage pickup
04/14/2022	C1146	Ziply Fiber	134.21	In	nternet Services
04/14/2022	C1147	Ziply Fiber	53.08	In	nternet Services
04/14/2022	C1148	Ziply Fiber	129.42	In	nternet Services
04/15/2022	C1149	Allied Dermatology Partners	1,058.00	S	Security Deposit refund to tenant
04/15/2022	C1150	Coast Property Management	1,595.51	Μ	/anagement fee (true-up)
04/28/2022	C1151	Snohomish County PUD	5,935.88	U	Jtility service
04/28/2022	C1152	Aardvark Services Corp.	6,650.40	P	Parking lot sweeping
04/28/2022	C1153	Allied Univ Security Srv	74,803.94	S	Security Service (Dec, Jan, Feb, Mar) 24x7 Patrol for KC
04/28/2022	C1154	Commercial Property Maintenance, Inc.	5,090.96	Р	Property Maintenance
04/28/2022	C1155	Western Exterminator Company	208.68	Р	Pest Control
Total 1004 · Wells Kruge	er Clinic Acct *	7265	117,463.96 B		
1003 · Wells Work Com	o Acct *2725				
04/01/2022	305529	Patient	541.39	m	nedical related expenses
Total 1003 · Wells Work			541.39 C		,
	-				

293,169.86

Total Warrants-All Accounts

Public Hospital District # 2, Snohomish County ACH Transactions April 2022

Date	Num	Name	Amount	Ref	Purpose
001 · Wells Farge		t*2709		_	
CH Program Pay		David & Oide Olide of Oright antick Occurts		D	August 4404
04/19/2022	ACH	Boys & Girls Club of Snohomish County	8,333.33		Award A484 Award A458 - Whole Patient Services for Cancer Patients in South
04/19/2022	ACH	Cancer Lifeline	1,166.66		Snohomish County
04/19/2022	ACH	Cascade Bicycle Club Education Foundation	4,166.66		Award A434 - Let's Go Edmonds! 2022
04/19/2022	ACH	Center for Human Services	8,532.75		Award 352 - CHS Behaviorial Health Integration/EFM
04/19/2022	ACH	Center for Human Services	5,852.25		Award 356 - CHS/CHC Behavioral Health Integration
04/19/2022	ACH	Center for Human Services	29,166.66		Award A435 - Youth Counseling
04/19/2022	ACH	ChildStrive	25,497.00		Award 348 - Nure Family Partnership 2020-2022
04/19/2022	ACH	ChildStrive	28,855.00		Award A490
04/19/2022	ACH	Compass Health	12,635.58		Award A436 - Community Transitions Program
04/19/2022	ACH	Compass Health	27,176.00		Award A472 - Community Response Initiative
04/19/2022	ACH	Compass Health	2,475.00		Award A495 -
04/19/2022	ACH	Domestic Violence Services Snohomish Co	6,666.66		Award A456 - Education Outreach and Prevention
04/19/2022	ACH	Domestic Violence Services Snohomish Co	8,000.00		Award A477 - Community Advocacy Program
04/19/2022	ACH	Edmonds College Foundation	14,212.50		Award A437 - CRC Mental Health Expansion
04/19/2022	ACH	Edmonds College Foundation	4,167.00		Award A473 - Edmonds College Food Security Program
04/19/2022	ACH	Edmonds Food Bank	3,325.00		Award A489
04/19/2022	ACH	Edmonds School District No. 15	37,500.00		Award A349 - Student Support Advocate 2020-2022
04/19/2022	ACH	Edmonds School District No. 15	69,883.75		Award A428 - 2021-2022 Move 60!
04/19/2022	ACH	Edmonds School District No. 15	15,000.00		Award A438 - 2021-2022 Family Resource Advocate
04/19/2022	ACH	Edmonds Senior Center	9,667.00		Award A475 - Enhancing Health and Wellness
04/19/2022	ACH	Evergreen Recovery Centers	29,533.33		Award A439 - Bi-directional Substance Use Treatment Program
04/19/2022	ACH	Foundation for Edmonds School District	22,500.00		Award C-S493
04/19/2022	ACH	Girls on the Run	3,515.00		Award A457 - Girls on the Run/Heart and Sole
04/19/2022	ACH	Helping Hands Project Organization	4,333.00		Award A470 - Rapid Food Assistance Program
04/19/2022	ACH	Homage Senior Services	27,027.00		Award A474 - Center for Healthy Living
04/19/2022	ACH	Homage Senior Services	12,326.58		Award A346 - Care Coordination 2020-2022
04/19/2022	ACH	Interfaith Family Shelter	833.00		Award A483 - Homelessness Prevention
04/19/2022	ACH	Jean Kim Foundation	20,552.75		Award A459 - Hygiene Center and Shepherd's Village
04/19/2022	ACH	Kindering	14,583.33		Award A487
04/19/2022	ACH	Korean Community Serv. Center	9,583.33		Award A461 - Mind, Body, and Soul for Korean Americans
04/19/2022	ACH	Korean Women's Association	12,184.33		Award A491
04/19/2022	ACH	Lahai Health	15,666.66		Award 350 - Mobile Medical Clinic 2020-2022
04/19/2022	ACH	Lahai Health	31,666.67		Award A440 - Dental Program
04/19/2022	ACH	Lahai Health	6,633.33		Award A441 - Mental Health Program
04/19/2022	ACH	Latino Educational Training Institute	4,167.00		Award A476 - LETI Cafe
04/19/2022	ACH	Latino Educational Training Institute	21,500.00		Award A382 - Wellness Advocate Program
04/19/2022	ACH	Latino Educational Training Institute	7,400.00		Award A442 - Family Success/Promotora Program
04/19/2022	ACH	Lynnwood Food Bank	4,333.00		Award A471 - Focus on Nutrition
04/19/2022	ACH	Medical Teams International	12,500.00		Award A460 - Care & Connect
04/19/2022	ACH	Millenia Ministries	15,982.08		Award A485
04/19/2022	ACH	Pacific Treatment Alternatives	13,460.00		Award A496
04/19/2022	ACH	Parent Trust for WA Children	658.33		Award A462 - Conscious Fathering
04/19/2022	ACH	Prescription Drug Assistance Foundation	4,583.33		Award A339 - Perscription Drug Network Program
04/19/2022	ACH	Project Access Northwest	14,583.33		Award A443 - Specialty Care Coordination
04/19/2022	ACH	Project Girl Mentoring Program	13,138.00		Award A480 - Immersion Lab
04/19/2022	ACH	Refugee & Immigrant Services NW	8,333.33		A486
04/19/2022	ACH	Snohomish County Legal Services	4,166.66		Award A492
04/19/2022	ACH	South County Fire	7,431.25		Award A351 - Verdant for Veteran's Program
04/19/2022	ACH	South County Fire	29,325.00		A466
04/19/2022	ACH	Therapeutic Health Services	15,512.42		Award A445 - Integrative Cognitive Therapies Program

Public Hospital District # 2, Snohomish County ACH Transactions April 2022

Date	Num	Name	Amount R	Ref	Purpose
04/19/2022	ACH	UTSAV	4,333.00		Award A469 - Community Food and Coordination
04/19/2022	ACH	UW Bothell	7,544.67		A446
04/19/2022	ACH	Volunteers of America Western WA	6,449.09		Award A468 - South County CRA 2022
04/19/2022	ACH	WA Kids in Transition	10,416.66		Award A447 - Distribution Center and Expanded Programming
04/19/2022	ACH	WA West African Center	9,550.00		Award A465 - Drop-in Center
04/19/2022	ACH	Wonderland Child & Family Services	12,500.00		Award A347 - Early Intervention 2020-2022
04/19/2022	ACH	Wonderland Child & Family Services	16,250.00		Award A463 - Hope RISING Clinic
04/19/2022	ACH	YMCA of Greater Seattle.	7,775.00		Award A464 - Community Health Navigation to Support the East
04/19/2022	ACH	YWCA of Seattle, King and Snohomish Co	2,500.00		Award A488
04/19/2022	ACH	YWCA of Seattle, King and Snohomish Co	5,220.00		Award A494
	Subtotal ACH F	Program Payments	792,829.26 D	1	
ACH Operating Exp	oense Payments		E		
04/04/2022	ACH .	AmeriFlex Business Solutions	519.01		Claims activity from 3/25 - 03/31/2022
04/06/2022	ACH65028	Regence Blueshield	8,209.51		April 2022 Medical & Dental Insurance and March retro
04/07/2022	ACH	Paychex	24,104.15		DD Checks
04/08/2022	ACH	Paychex	8,584.57		Payroll Taxes
04/08/2022	ACH	AmeriFlex Business Solutions	73.99		Claims activity from 04/01 - 04/07
04/11/2022	ACH	Wells Fargo	427.63		Service Fees - Client Analysis Statement
04/12/2022	ACH00015	Valic	2,045.95		funding for EE deferrals 457B and Roth Ck Date 4/7/22
04/12/2022	ACH70294	Wells Fargo Merchant Services	70.70		Merchant Account Fee
04/13/2022	ACH00016	Valic	1,552.93		funding for ER pension and match Ck date 4/7/22
04/15/2022	ACH	AmeriFlex Business Solutions	23.00		Claims administration Fee
04/15/2022	ACH89164	Paychex	40.00		Fee from Paychex HRS services
04/18/2022	ACH	AmeriFlex Business Solutions	215.78		Claims activity from 04/12 - 04/13
04/20/2022	ACH29098	Paychex	98.10		Paychex OAB services
4/21/2022	ACH	Paychex	28,574.97		DD Checks
4/21/2022	ACH	Paychex	9,853.61		Payroll Taxes
04/21/2022	ACH 421	Principal Life Insurance Co.	3,484.39		1019549-10001-Two months Disability and Life Insurance Premiums
04/25/2022	ACH	AmeriFlex Business Solutions	180.00		Admin Fee
04/26/2022	ACH00010	Valic	2,197.50		funding for EE deferrals 457B and Roth Ck Date 4/21/22
04/26/2022	ACH00011	Valic	1,751.81		funding for ER pension and matchCk date 4/21/22
04/27/2022	ACH 427	Principal Life Insurance Co.	3,484.39		Duplicate ACH 421 Two months-Dis Insurance Payments-see bank deposit to reverse, nets to 1 disbursement
	Subtotal ACH (Operating Payments	95,491.99 E		
		Boumento	000 204 05		
	Total All AHC	Payments =	888,321.25		

Date	Num	Name	Amount	Ref	Purpose
		April 22 ACH By Category		1	
			Total		
		Program Expenditures	792,829.26	D	
		Operating:			
		Payroll PPE 4/2/22 & 4/16/22	52,679.12	Е	
		Payroll Taxes	18,438.18	Е	
					Premium catch up, includes duplicate ACH to Principal refunded by
		Retirement (EE & ER Funding) Benefit Payments	23,535.26	Е	bank 4/25/22
		B&O and Leasehold Taxes	-		
		Other	839.43	Е	
		Subtotal Operating ACH	95,491.99		
		Total ACH	888,321.25		
				-	
		April 2022 Total Disbursement Summary			
		Warrants	293,169.86	A-C	Warrant Schedule
		Electronic ACH	888,321.25	D-E	ACH Schedule
		Total Disbursements	1,181,491.11		
				1	
				1	

Public Hospital District # 2, Snohomish County ACH Transactions April 2022

PUBLIC HOSPITAL DISTRICT #2 OF SNOHOMISH COUNTY DBA VERDANT HEALTH COMMISSION WARRANT APPROVAL April 2022

WE, the undersigned Board of Commissioners of Public Hospital District #2 of Snohomish, County, Washington do hereby certify that the merchandise or services hereinafter specified in the supporting schedules referenced A-C have been received and the Warrant Numbers detailed have been issued in the payment amounts as follows:

Warrants:

Туре	Account	Account	Date	#	Total	Reference
Warrants	Verdant Warrant	#2717	4/1/22-4/30/22	15467-15493	175,164.51	A
Warrants	Kruger Clinic-Coast	#7265	4/1/22-4/30/22	1140-1155	117,463.96	В
Warrants	Workers Comp	#2725	4/1/22-4/30/22	305529	541.39	С
				Total	293,169.86	

These warrants are hereby approved.

Attest:

Riene Simpson-CPA, Director of Finance

Commissioner

Commissioner

Commissioner

Commissioner

Commissioner

Continued to page 2

PUBLIC HOSPITAL DISTRICT #2 OF SNOHOMISH COUNTY DBA VERDANT HEALTH COMMISSION WARRANT APPROVAL April 2022, continued

Electronic Disbursements April 2022:

Total	
792,829.26	D
52,679.12	E
18,438.18	E
23,535.26	Е
-	
839.43	Е
95,491.99	
888,321.25	
	792,829.26 52,679.12 18,438.18 23,535.26 - 839.43 95,491.99

April 2022 Total Disbursement Summary	
Warrants	293,169.86
Electronic ACH	888,321.25
Total Disbursements	1,181,491.11

End of document

May 2022

Agency	Program	Current Grant	Modification Request	Committee
		terms		Recommendation
Evergreen	Bidirectional	6/1/2021-	Request reduction in number of	Approve as
Recovery	Substance Use	9/30/2022	individuals served/encounters due	requested.
Centers	Disorder Treatment	\$354,400	to delay in implementation of new	
			EHR and impact of COVID on	
			planned community outreach. All	
			staff have been hired, work is in	
			progress, and insurance	
			companies are starting to	
			reimburse- just less volume year 1	
			than planned.	

I. Modifications to Contracts-for Review

II. Expiring Contracts

See Below (V) for all applications submitted via Q2 process 4/11/22-4/22/22, including Year 2 and 3 contract requests.

III. COVID Grant Requests

None

COVID grants are now a separate pot of funds from Superintendent's Discretionary. Applications are submitted via Fluxx and contracts, payments, and reports are managed within the software as well.

2022 COVID Fund Budget is \$500,000 If funded as presented, COVID Funds unallocated balance for 2022: \$331,180. Represents approx. 33% of annual budget committed at approx. 42% of budget year.

IV. <u>Superintendent's Discretionary</u> Ideas in Progress:

Agency	Program	Contract Duration	Amount	Committee Recommendation
Community	Applicant Coaching	6/1/22-12/31/22	\$25,000	Approve
Foundation	and Support			
of				
Snohomish				
County				
Edmonds	Meadowdale	5/1/22-8/31/22	\$5,000	Approve
School	Highschool SBHC Site			
District	Design			
		Total	\$30,000	

2022 Superintendent's Discretionary fund budget is \$100,000. If funded as presented, Superintendent's Discretionary Funds unallocated balance for 2022: \$ 51,500. Represents 48% of annual budget committed at approx.. 42% of budget year.

V. Q2 submitted applications

Between 4/11/22-4/22/22 we received 17 applications totaling \$2,974,520. 15 Applications totaling \$2,302,646.75 are being recommended for Commissioner scoring (77.4% of total received).

- 7 New Applications (full proposals) totaling \$753,000
- Year 2/3 Renewals: \$1,851,035 of Year One Contracts were expiring and \$2,221,520 in Year 2 contracts was requested. This is an increase of \$370,485 and 20%. Adjusting to the new annual increase caps, the total is reduced to an increase of \$51,611.75 and 3%. After Committee review, will need to address differences between year 2 requested proposing increased services vs. those that are only increase of funding request for flat service model.
- Staff are recommending 5 new applications totaling \$400,000 move forward for Commissioner Scoring.
- Current Available Funding

(Reminder: 50% of this quarter's award will be allocated to 2022 budget, 25% of next quarter's, and none of Q4)

			Available Balance
			after Q1 '22
		Available Balance	approvals and
		(not committed)	forecasted renewals
		after Q1 '22	(New Awards and
Budget Year	Annual Budget	approvals	Renewal Increases)
2022	\$9,000,000.00	\$1,600,612.63	\$579,294.13
2023	\$9,000,000.00	\$7,940,492.00	\$3,242,298.12

				Amount Requested
		Current	Amount	adjusted to new
Agency	Program	Award	Requested	caps
Cascadia Art Museum			\$3,000.00	
Center for Human				
Services	Youth Counseling	\$350,000.00	\$350,000.00	\$350,000.00
Cocoon House	Host Homes	\$105,000.00	\$150,000.00	\$110,250.00
Concern for Neighbors Foodbank			\$15,000.00	
Edmonds College	CRC Mental Health			
Foundation	Expansion	\$170,550.00	\$240,629.00	\$179,077.50
Edmonds School	Family Resource			
District	Advocate	\$180,000.00	\$200,000.00	\$189,000.00
Lahai Health	Dental	\$380,000.00	\$395,000.00	\$395,000.00
LETI	Promotora Program	\$88,800.00	\$88,800.00	\$88,800.00
	Specialty Care for			
	Low-income			
Project Access NW	Population	\$175,000.00	\$175,000.00	\$175,000.00

	Community Links for			
Sunstar Clinical	Adolescents in South			
Virtual Behavioral	Snohomish (CLASS)			
Health Solutions LLC	Program	-	\$350,000.00	
	Sobriety Coaching			
The Extra Step	Program	-	\$100,000.00	
Therapeutic Health	Integrated Cognitive			
Services	Behavioral Health	\$186,149.00	\$ 323,160.00	\$195,456.45
University of	Mental Health			
Washington	Matters	\$90,536.00	\$173,931.00	\$95,062.80
	Snohomish County			
	CASA Volunteer			
Washington CASA	Recruitment and			
Association	Training	-	\$100,000.00	
Washington State				
Family and	South County Parent			
Community	Leadership Training		¢.co. 000.00	
Engagement Trust	Institute	-	\$60,000.00	
Washington Kids in		6425 000 00	¢125.000.00	6425 000 00
Transition	Distribution Center	\$125,000.00	\$125,000.00	\$125,000.00
	Supporting Housing			
	and Utility Needs for			
Washington Kids in	Homeless and Low-			
Transition	Income Students		\$125,000.00	

TOTAL

\$1,851,035.00 \$2,974,520.00

\$1,902,646.75

• Incomplete Applications

Within Fluxx, we are able to see applications in Draft form. The following applications were not submitted by the contract deadline and remain in "draft status." We will follow-up with all of them to let them know about July application cycle.

Organization	Project Title	Amount Requested	Note
Hands Up Project	South County Respite	\$163,912	Met with staff Robert, Sonny
	Program		and Esther 5/11
Seamar CHC	Everett Clinic	\$386,319	Emailed with Kristina, CDO,
	Expansion		about capital opportunities
Sound Sports	Only Golden (OG	\$50,000	Previous applicant. Will
Performance	Hour)		follow-up about July cycle
Next Step Pregnancy	Medical Services	\$22,000	Initial submission did not
Services	Expansion		include required financial
			document per Riene's review.
			They did not re-submit
			materials by 4/22 deadline.
	Total	\$622,231	

Upcoming Committee Key Dates:

- 5/9-6/20: New to Verdant Applicant 1:1s
- 5/17: Program Committee
- 5/18-6/21: Commissioner Scoring
- 6/21: Program Committee
- 6/29: Board Meeting—funding approvals
- 7/1 Contracts start

VI. Extensions of historical programs to align with Quarterly start dates

Prior to beginning quarterly application cycles, contracts could start/end at any point during the year. In order to most accurately forecast future budget impacts and manage multi-year budget impacts, providing one or two month extensions of current contracts and/or approving 13 and 14 month contracts to align with the quarterly start dates (1/1, 4/1, 7/1, 10/1) would be very advantageous. Impacted contracts are below:

Organization	Program	Contract End	Months of	Monthly	Total
		Date	Extension	Payment	
Center for	Youth	8/31	1	\$26,166.66	\$26,166.66
Human Services	Counseling				
Compass Health	Community	7/30	2	\$12,635.58	\$25,271.16
	Transitions				
	Program				
Edmonds School	Family	8/31	1	\$15,000	\$15,000
District	Resource				
	Advocate				
Edmonds School	Move60!	8/31	1	\$32,339.58	\$32,339.58
District	(new)	,			
				TOTAL	\$98,777.4

VII. Recent Grantee Report Highlights

Starting 5/15, reports will be submitted in Fluxx for applications that were submitted in the system. We should have all partners and contracts in the system as of 1/1/23.

• CHS Youth Counseling

- Saw 372 ESD Students. 230 Had Clinically significant decreases in Mental Health symptoms and 255 made improvements towards treatment plan goals-almost double their annual goal for both.
- "The COVID-19 pandemic brought a complex array of challenges which had mental health repercussions for everyone. Families are experiencing reduced access to both healthcare and childcare, parenting struggles, increases in the risk of violence and abuse at home due to COVID-19 related stress and social isolation, and economic problems such as food insecurity and housing burdens. Grief, fear, uncertainty, social isolation, and parental fatigue negatively affects the mental health of children/youth and increases the education gap for black, indigenous, and people of color (BIPOC) students that already exists. Low-income families, BIPOC, women, and children/youth have been hit the hardest by the pandemic."
- It would benefit the community if we could place additional mental health professionals in ESD to work with children/youth. School personnel are struggling and are needing more support to provide care to all students, regardless of insurance. Seeking additional

grants/funding that would allow us to serve more students within schools in a way that decreases barriers related to family funding, insurance, transportation, etc., is a priority.

- Washington West African Center (Gambian Talents Promotion)
 - Q2 outcomes for number of PHD residents receiving food assistance, budget: 275 actual: 682 (248% of goal).
- Helping Hands Project Organization:
 - Q1 outcomes for number of PHD2 residents receiving food assistance, budget: 44 actual: 187 (425% of goal).

VIII. Other Items:

- a. Upcoming Partner Training and Technical Assistance Workshops with CFSC in response to VPR requested topics: Tony Nabors and Nancy Bacon. In Process: Kris Mcrea for Case Statements
- b. Review of Currently funded programs by total number of years of funding received
- c. Community Perspectives Survey
 - i. On our website now until 5/31: <u>The Verdant Health Commission Community Perspectives</u> <u>Survey | Verdant</u>
 - ii. Available in 18 languages
 - iii. Contracts with 8 community partners to facilitate focus groups/1:1 interviews: C3, Homage, Jean Kim Foundation, Korean Community Service Center, LETI, Project Girl, Refugee Immigrant Services NW, and UTSAV. We attempted to contract with non-funded partners Immigrant Guide, NAACP, and LVL and they were unable to partner at this time.
 - In addition to sharing with al of VPR (150+ partners), direct outreach occurred to the following groups with a request to share the survey with their staff and/or clients: DSHS, United Way, CHC Snohomish County, Edmonds School District, Edmonds College, Seamar, Heroes Veterans Café, YWCA, Washington Kids in Transition, NAACP, Housing Hope, Korean Women's Association and more.
 - v. In-person "issue ranking" activities occurred at 5/13 Verdant Grand Re-opening and 5/21 ESD Fitness Expo
 - vi. Open Community Listening Session occurred 5/23
 - vii. Contract with RISNW to validate translated responses and transcripts
 - viii. Summary results will be available for June Operational Planning with Executive Committee and more detailed analysis for August and September Board Strategic Planning.
- d. SBHC
 - i. Moving forward with temporary location at Meadowdale High School starting in August 2022.
 - ii. Initial services will include medical and dental care to supplement existing mental health services
 - iii. Communication Planning and scope of service and coordination projects have begun with CHC, ESD, and Verdant



The Verdant Health Commission Community Perspectives Survey

Help inform Verdant's understanding of community needs and opportunities!

The Verdant Health Commission Community Perspectives Survey is open from May 2nd- May 31st, 2022.

Who is Verdant?

Verdant Health is a public entity that works to support the health and wellbeing of the residents in Edmonds, Lynnwood, Woodway, Mountlake Terrace, Brier, and parts of Bothell in Snohomish County. <u>About Verdant</u>

Why do you want this information?

We are asking for your input and opinions to help us determine what types of classes and programs we directly offer and operate and what type of organizations and projects we provide grants to in the coming years. Our goal is to make sure that our impact matches the needs identified by the people we serve, which includes you!

What will you do with the information?

All the information provided will be anonymous. We will be sharing the final report with the community and directly to all the community groups who participated. We will be inviting you to participate in planning meetings that will include community organizations, local governments, and community members to identify how we can best work together to make the ideas a reality.

What information are you interested in?

We want to know what health means to you, what challenges and opportunities you have seen in your community, and what you think the most meaningful solutions are that we could support. Please share this survey with your community, families, and friends so their feedback is included as well.

Questions? We want to hear from you! info@verdanthealth.org, (425)582-8600

Click the following links to access the survey in your preferred language

<u>Amharic/አማርኛ</u>

<u>عربي /Arabic</u>

<u>Chinese/中国語</u>

دری <u>/Dari</u>

<u>English</u>

French/ Français

<u>Hindi/ हिन्दी</u>

Japanese/日本語

<u>Korean/한국어</u>

<u>Punjabi/ ਪੰਜਾਬੀ</u>

Russian/ Русский

Somali/ Soomaali

Spanish/Español

Tagalog

Telugu/ తెలుగు

Ukrainian/Үкраїнська

اردو /Urdu

Vietnamese/ Tiếng Việt

				Contract	Year of	Total Years of		
		Currei	nt Annual	Expiration		funding		
Agency	Program			Date	contract	received	Total funding received	
Homage Senior Services	Care Coordination	\$	147,918.96	12/31/2022	1	13	-	
Edmonds School District	Move60!	\$	388,075.00	8/31/2023	2	12		
ChildStrive	Nurse Family Partnership	\$	305,964.00	12/31/2022	3	12		
Lahai Health	Mobile Medical Program	\$	187,999.92	12/31/2022	3	11		
Medical Teams								
International	Care & Connect	\$	150,000.00	9/30/2022	1	11	\$ 791,700.00	
Cascade Bicycle Club	Let's Go Edmonds!	\$	50,000.00	12/31/2022	1	11		
	Specialty Care for							
Project Access NW	Uninsured	\$	175,000.00	6/30/2022	1	10	\$ 1,060,000.00	
Edmonds Senior Center	Enhance Wellness/PEARLS	\$	115,992.00	12/31/2021	4	10	\$ 813,324.00	
	Education, Outreach, and							
DVS	Prevention	\$	80,000.00	9/30/2022	1	10	\$ 271,955.00	
Prescription Drug	Prescription Drug							
Assistance Program	Assistance Network	\$	55,000.00	9/15/2022	3	10	\$ 475,000.00	
	Community Resource							
South County Fire	Paramedic	\$	351,900.00	12/31/2022	1	9	\$ 2,386,752.00	
Center for Human								
Services	Youth Counseling Program	\$	350,000.00	8/31/2022	1	9	1 / /	
Homage Senior Services	Center for Healthy Living	\$	324,327.00	12/31/2022	3	9	\$ 5,135,579.00	
	Student Support							
Edmonds School District	Advoacates	\$	450,000.00	12/31/2021	3	8		
Kindering	Early Intervention	\$	175,000.00	3/31/2023	2	8	\$ 1,070,387.00	
	Dental Program (invoice-							
CHC Snohomish County	based)	\$	100,195.00	8/31/2022	4	8		
Lahai Health	Dental Program	\$	380,000.00	6/30/2022	1	7	\$ 2,242,550.00	
Therapeutic Health								
Services	Interated BH in ESD	\$	186,149.00	6/30/2022	1	7	\$ 1,586,149.00	
Volunteers of America	ECC 211	\$	95,500.00	12/31/2021	1		,	
South County Fire	Veterans in Prevention	\$	89,175.00	12/31/2022	3	7	\$ 546,654.96	
	Community Transition			_ /_ / /		_		
Compass Health	Program (CRP)	\$	151,626.00	7/30/2022	1	6	\$ 938,381.00	
Korean Women's	Everyday Prevention and	4						
Association	Senior Nutrition	\$	146,212.00	3/31/2023	1	6	\$ 446,212.00	
Lahai Health	Behavioral Health Program	\$	79,600.00	9/30/2022	1	6	\$ 247,600.00	
Foundation for Edmonds	Summer Meals and							
School District	Wellness Program	\$	25,000.00	3/31/2023	1	6	\$ 95,650.00	
	Girls on the Run/Heart and			- / /	_			
Girls on the Run	Sole	\$	24,605.00	9/30/2022	1	6	. ,	
Childstrive	Early Intervention	\$	346,255.00	3/31/2023	2			
Lynnwood Foodbank	Focus on Nutrition	\$	50,000.00	12/31/2022	4	5		
Parent Trust	Conscious Fathering	\$	7,900.00	9/30/2022	1	5	\$ 27,900.00	
Wonderland Youth and	Hono DISING Clinic	4	105 000 00	12/24/2022			ć 700 640 00	
Family Services	Hope RISING Clinic	\$	195,000.00	12/31/2022	1	4	\$ 700,610.00	
	It Tastes Like Home							
	(Culturally Appropriate							
Edmonds Food Bank	Food)- previously Making	ć	20.000.00	2/21/2022			ć <u>00.000.00</u>	
Edmonds Food Bank Edmonds School District	Healthy Choices Family Resource Advocate	\$ \$	39,900.00 180,000.00	3/31/2023 9/30/2022	1		\$ 89,900.00 \$ 540,000.00	
	anny resource Auvocale	Ş	100,000.00	9/30/2022	1	3	<i>⊋</i> 540,000.00	

Cancer Patients			9/30/2022	1	1	\$	14,000.00 819,768.88
Whole Patient Services for							
Coordination	\$	52,000.00	12/31/2022	1	1	\$	52,000.00
Community Food and							
Program	\$	52,000.00	12/31/2022	1	1	\$	52,000.00
Rapid Food Assistance							
Family Success/Promotora	\$	88,800.00	6/30/2022	1		\$	88,800.00
Program	\$	90,656.00	6/30/2022	1	1	\$	90,656.00
_	Ş	100,000.00	3/31/2023	1	1	\$	100,000.00
	¢.	100 000 00	2/24/2022		4	ė	100 000 00
	\$	100,000.00	3/31/2023	1	1	\$	100,000.00
-							
Reunification Pilot	\$	105,000.00	6/30/2022	1	1	\$	105,000.00
Host Home Family							
Drop-in Center	\$	114,600.00	9/30/2022	1	1	\$	114,600.00
Korean Americans	ب	113,000.00	5, 30, 2022	1	1	Ŷ	113,000.00
	¢	115 000 00	9/30/2022	1	1	¢	115,000.00
	Ş	170,550.00	0/50/2022			Ş	170,550.00
	ć	170 550 00	6/20/2022	1	1	ć	
	Ş	240,033.00	9/50/2022			Ş	240,033.00
						ې د	354,400.00 246,633.00
	4		0/20/2022	4	4	ć	254 400 00
	\$	10,000.00	3/31/2023	2	2	\$	20,000.00
Program		29,500.00	3/31/2023	1			79,250.00
• •							
	\$	30,000.00	3/31/2023	2	2	\$	60,000.00
Housing Justice Project	\$	50,000.00	3/31/2023	2		\$	100,000.00
Access to Healthcare	\$	62,645.00	3/31/2023	2	2	\$	125,290.00
Immersion Lab	\$	157,660.00	12/31/2022	2			315,320.00
Exchange	\$	161,522.00	3/31/2023	2	2	\$	303,128.00
		,					,
Community Advocate Mobile Manna/MFSTT	\$ \$	96,000.00 191.785.00	12/31/2022 3/31/2023	1			384,000.00 341,210.00
	Mobile Manna/MFSTT Mobile Syringe Service Exchange Immersion Lab Access to Healthcare Housing Justice Project Emergency Shelter Emergency Motel Voucher Program Homelessness Prevention Bidirectional Substance Use Treatment Program Hygiene Center Mental Health Expansion College Mind Body and Soul for Korean Americans Drop-in Center Host Home Family Reunification Pilot Behavioral Health Uplift Program Immigrant Navigator Program Peer Advocate Training Program Family Success/Promotora Rapid Food Assistance Program Community Food and Coordination Whole Patient Services for	Mobile Manna/MFSTT\$Mobile Syringe ServiceExchange\$Immersion Lab\$Access to Healthcare\$Housing Justice Project\$Emergency Shelter\$Emergency Motel VoucherProgram\$Homelessness Prevention\$Bidirectional Substance UseTreatment Program\$Hygiene Center\$Mental Health Expansion\$College\$Mind Body and Soul for\$Korean Americans\$Drop-in Center\$Host Home Family\$Reunification Pilot\$Behavioral Health Uplift\$Program\$Program\$Peer Advocate Training\$Program\$Family Success/Promotora\$Rapid Food Assistance\$Program\$Community Food and\$Coordination\$Whole Patient Services for\$Cancer Patients\$	Mobile Manna/MFSTT\$191,785.00Mobile Syringe Service\$161,522.00Immersion Lab\$157,660.00Access to Healthcare\$62,645.00Housing Justice Project\$50,000.00Emergency Shelter\$30,000.00Emergency Motel Voucher*90,000.00Program\$29,500.00Bidirectional Substance Use*10,000.00Treatment Program\$354,400.00Hygiene Center\$246,633.00Mental Health Expansion*115,000.00College\$170,550.00Mind Body and Soul for**Korean Americans\$115,000.00Drop-in Center\$105,000.00Behavioral Health Uplift**Program\$100,000.00Immigrant Navigator**Program\$90,656.00Family Success/Promotora\$88,800.00Rapid Food Assistance**Program\$52,000.00Community Food and\$52,000.00Cordination\$\$Vhole Patient Services for\$14,000.00Cancer Patients\$14,000.00	Mobile Manna/MFSTT \$ 191,785.00 3/31/2023 Mobile Syringe Service 5 161,522.00 3/31/2023 Immersion Lab \$ 157,660.00 12/31/2022 Access to Healthcare \$ 62,645.00 3/31/2023 Housing Justice Project \$ 50,000.00 3/31/2023 Emergency Shelter \$ 30,000.00 3/31/2023 Emergency Motel Voucher \$ 29,500.00 3/31/2023 Homelessness Prevention \$ 10,000.00 3/31/2023 Bidirectional Substance Use \$ 170,550.00 6/30/2022 Mental Health Expansion \$ 105,000.00 9/30/2022 Mind Body and Soul for \$ 105,000.00 6/30/2022 Morea Americans \$ 100,000.00 3/31/2023 Immigrant Navigator \$ 100,000.00 3/31/2023 Program \$ 100,000.00 3/31/2023 Immigrant Navigator \$ 100,000.00 3/31/2023 Peer Advocate Training \$ \$	Mobile Manna/MFSTT \$ 191,785.00 3/31/2023 2 Mobile Syringe Service \$ 161,522.00 3/31/2023 2 Immersion Lab \$ 157,660.00 12/31/2022 2 Access to Healthcare \$ 62,645.00 3/31/2023 2 Housing Justice Project \$ 50,000.00 3/31/2023 2 Emergency Shelter \$ 30,000.00 3/31/2023 2 Emergency Motel Voucher Program \$ 29,500.00 3/31/2023 1 Homelessness Prevention \$ 10,000.00 3/31/2023 2 1 Hogiene Center \$ 246,633.00 9/30/2022 1 Hygiene Center \$ 170,550.00 6/30/2022 1 Mind Body and Soul for Korean Americans \$ 115,000.00 9/30/2022 1 Most Home Family Reunification Pilot \$ 105,000.00 3/31/2023 1 Immigrant Navigator Program \$ 100,000.00 3/31/2023	Mobile Manna/MFSTT \$ 191,785.00 3/31/2023 2 2 Mobile Syringe Service \$ 161,522.00 3/31/2023 2 2 Immersion Lab \$ 157,660.00 12/31/2023 2 2 Access to Healthcare \$ 62,645.00 3/31/2023 2 2 Housing Justice Project \$ 50,000.00 3/31/2023 2 2 Emergency Shelter \$ 30,000.00 3/31/2023 2 2 Emergency Motel Voucher Program \$ 29,500.00 3/31/2023 2 2 Bidirectional Substance Use Treatment Program \$ 354,400.00 9/30/2022 1 1 Mental Health Expansion College \$ 170,550.00 6/30/2022 1 1 Drop-in Center \$ 115,000.00 9/30/2022 1 1 Mind Body and Soul for \$ 100,000.00 3/31/2023 1 1 Morear Americans \$ 105,000.00 <td< td=""><td>Mobile Manna/MFSTT \$ 191,785.00 3/31/2023 2 2 \$ Mobile Syringe Service \$ 161,522.00 3/31/2023 2 2 \$ Immersion Lab \$ 157,660.00 12/31/2023 2 2 \$ Access to Healthcare \$ 62,645.00 3/31/2023 2 2 \$ Housing Justice Project \$ 50,000.00 3/31/2023 2 2 \$ Emergency Shelter \$ 30,000.00 3/31/2023 2 2 \$ Homelessness Prevention \$ 10,000.00 3/31/2023 2 2 \$ Bidirectional Substance Use Treatment Program \$ 246,633.00 9/30/2022 1 1 \$ Mental Health Expansion College \$ 170,550.00 6/30/2022 1 1 \$ Drop-in Center \$ 114,600.00 9/30/2022 1 1 \$ Host Home Family Reunification Pilot \$</td></td<>	Mobile Manna/MFSTT \$ 191,785.00 3/31/2023 2 2 \$ Mobile Syringe Service \$ 161,522.00 3/31/2023 2 2 \$ Immersion Lab \$ 157,660.00 12/31/2023 2 2 \$ Access to Healthcare \$ 62,645.00 3/31/2023 2 2 \$ Housing Justice Project \$ 50,000.00 3/31/2023 2 2 \$ Emergency Shelter \$ 30,000.00 3/31/2023 2 2 \$ Homelessness Prevention \$ 10,000.00 3/31/2023 2 2 \$ Bidirectional Substance Use Treatment Program \$ 246,633.00 9/30/2022 1 1 \$ Mental Health Expansion College \$ 170,550.00 6/30/2022 1 1 \$ Drop-in Center \$ 114,600.00 9/30/2022 1 1 \$ Host Home Family Reunification Pilot \$

Multicultural Report-April 2022

Verdant Sponsored Programs

Monthly Women's Support Group	Third Wednesday of the month 6:30pm	17 participants
Monthly Parent Support Group	Tuesdays 10:30am	33 participants
Programa Gratis de Frutas y Vegetales- SaludRx	1 st Thursday of the month	9 participants
Grupo de Apoyo para Mujeres Sobrevivientes de Violencia Domestica	Monthly- Wednesdays 6:00pm	6 participants

Community Collaborations

Con Confianza y En Comunidad: Hablando sobre COVID-19 y temas que nos afectan	Tues 5-7:30pm	51 participants	
Latinx Health Board	Every week on Friday's at 1pm	11 participants	
U of WA Peer Mental Health Planning Meetings	Thursdays at 2pm	6 participants	
Community Health Board Coalition	Every other Thurs 6- 7:30pm	31 participants	
Planning Meeting with Movimiento Afrolatino Seattle	Every other Tues 7pm	5 participants	
Coordination for Youth at Edge of Amazing Conference	Thursdays at 1pm	7 participants	
LSC Board Meeting	Once a month- Thurs 7:30am	13 participants	
Coordination for Simposio de Mujeres	Fridays at 8am	9 participants	
PLanning Meeting for Step Up Conference - LSC	Fridays at 9:30am	11 participants	
Collaborative Session - COVID19 Therapeutics	Wed 4/27 4pm	103 participants	

Verdant Community Social Worker Highlights: April / May 2022

- Case Management continuing support for fifteen clients.
- CHART Leadership and Facilitation Lisa and I have met with The Next Step on several occasions to ensure they are meeting their stated goals. For the first six months of this pilot program, they have met all goals and have grown the program by 50%, adding an additional six new clients, to equal a total of twelve clients. We are incredibly pleased with their progress.
- This past month included weekly team check ins, monthly staff meeting, monthly County Outreach Coalition, monthly Snohomish County Community Behavioral Health Committee, Snohomish County Connector's meeting, Monthly County and Human Services Providers Call, monthly Vulnerable Adult Taskforce, monthly Homeless Policy Task Force. Attended Step Up: Moving Racial Equity Forward 2022 Conference, as well as a training titled The Brain, Medications, & Providing Lasting, Effective Treatment. Attended full day staff retreat.
- Weekly outreach to the hospital. To date, I have received a total of fifty referrals. Sixteen of these referrals have been successful in following through for case management services. Ten referrals did not follow through in engaging in services, eight went on to other programs, and four engaged, and then disappeared. In addition, I have consulted on another twelve patient cases, and referred to more appropriate programs.
- Have scheduled a three-part continuing education training series for behavioral health providers, focused on • health and wellness within behavioral health care settings. The three topics are 1) Hypothalamic-Pituitary-Adrenal (HPA) Axis Dysfunction: Implications for Mood, Behavior, Cognition, and Physical Health, Friday May 27th, 12:00-3:00 PM 2) Psychoneuroimmunology through a Behavioral Health Lens, Friday July 1, 12:00-3:00 PM 3) Trauma Informed Integrated Behavioral Health, Friday August 5, 12:00-3:00 PM. The presenter is Dr. Jerrod Brown, PhD. He is a professor, trainer, researcher, and consultant with multiple years of experience teaching collegiate courses. He is also the founder and CEO of the American Institute for the Advancement of Forensic Studies and the Editor-in-Chief of Forensic Scholars Today. Jerrod has conducted over 200 workshops, webinars, and on-demand trainings for various organizations and professional and student audiences. In 2021, Jerrod completed a post-doctoral certificate in Leadership and Organizational Strategy from Walden University and a Professional Certificate in Forensic Psychology from San Diego State University Global Campus. Currently, He is pursuing a graduate certificate in Neuropsychology from Ball State University with an anticipated date of graduation in the fall of 2022. Jerrod has published several articles and book chapters and is also regularly featured on several national and international podcast programs.

Social Media Report

28-Day Period: April 22nd – May 20th

- Instagram
 - Reached 10,482 people
 - 274 Profile visits
 - 100 followers in total
- Facebook
 - Reached 38,959 people
 - 340 Profile visits
 - Gained 25 new likes

The last 28 days the Facebook page reached to 38,959 people, which is 1600% increase from the last period. The Instagram page reached to 10,482 people, which is an 8200% increase from last period. The high increase is due to the paid advertisements for the grand-reopening and other classes that was ran on both platforms. The amount that was spent on Facebook and Instagram advertisement was \$55.99. The Instagram page reached the goal of obtaining 100 followers. The paid advertisements help reach to more of our community members to connect with us.

Link to all of our online platforms:

https://linktr.ee/verdanthealthcommission

Highlights Since Last Board Meeting

Verdant Health Commission Grand Re-Opening Video: https://www.facebook.com/VerdantHC/videos/369702185127486/

Verdant Health Commission Press Release:

https://myedmondsnews.com/2022/05/community-invited-to-share-health-care-perspectivesduring-verdant-focus-group-may-23/?mc_cid=fc988d77cd&mc_eid=fc480a8b62

https://www.edmondsbeacon.com/story/2022/05/12/news/verdant-community-wellness-centerhas-grand-reopening/26808.html

https://myedmondsnews.com/2022/05/verdant-health-commission-launches-community-survey/

Newspaper Articles:

https://myedmondsnews.com/2022/05/verdant-community-wellness-center-celebrates-grand-reopening/

Verdant Retreat:

https://www.facebook.com/VerdantHC/photos/a.1423262947934676/2962820730645549?not if id=1651855847112784¬if t=page post reaction&ref=notif

Mother's Day Post:


https://www.facebook.com/VerdantHC/photos/a.1423262947934676/2964341610493461?not if id=1652026447892796¬if t=page post reaction&ref=notif

Community Grant Highlight Refugee and Immigrant Services Northwest: https://verdanthealth.org/refugee-and-immigrant/

E-Newsletter:

https://us5.campaign-archive.com/?u=4c73d70a9e060257442d266f3&id=4898387af3

Flyers:



QUESTIONS WE WILL DISCUSS:

- WHAT DOES DECOLONIZATION MEAN TO YOU?
- HOW HAVE DO YOU SEE COLONIZATION OCCURING IN YOUR COMMUNITY?
- IMPACT OF LACK OF DIVERSITY & INCLUSION?
- WHAT DOES IT MEAN WHEN WE SAY CULTURAL APPROPRIATION?
- WHY WE DD LAND ACKNOWLEDGEMENT AND THE IMPACT OF ERASURE OF PHYSICAL LABOR BY POC?

THURSDAY MAY 1 2[™], 2022 - TIME: 6PM-7:30PM





Free Health & Wellness Programs May 2022 Offered by the Verdant Health Commission				
Class	Date & Time			
VIRTUAL - personalized Health Coaching Program call (425) 409-3544 to find out if this the right fit for you	ongoing, scheduled individually	VIRTUAL		
<u> VIRTUAL - Teen Cook Along: Make Ahead Breakfast</u> for Mom	Sat, May 7, 1-2 p.m.	VIRTUAL		
VIRTUAL - Cooking Demo: Seafood- Easy & Affordable Recipes	Tue, May 10, 6-7 p.m.	VIRTUAL		
VIRTUAL - Budget Friendly Foods : Eggs	Wed, May 11, 2-3 p.m.	VIRTUAL		
VIRTUAL - Cooking Demo: Scandinavian Cuisine	Wed, May 18, 6-7 p.m.	VIRTUAL		
VIRTUAL - Nutrition Talks: What the Heck is Healthy?	Thur, May 19, 6-7 p.m.	VIRTUAL		
VIRTUAL- Cooking Demo: Healthy Fats	Wed, May 25, 1-2 p.m.	VIRTUAL		
VIRTUAL - Cooking Demo: Chard, Collard & Mustard Greens	Thur, May 26, 6-7 p.m.	VIRTUAL		

 Registration is required for classes. Visit verdanthealth.org/eventy, click the links above, or call (425)

 592-8600.

 Connect with Verdant:

 Verdanthealth.org/eventy, click the links above, or call (425)

 Status control with Verdant:

 Verdanthealth.org/eventy, click the links above, or call (425)

 Verdant

 Verdanthealth.org/eventy, click the links above, or call (425)

 Verdant

 Verdant

 Verdanthealth.org/eventy, click the links above, or call (425)

 Verdant

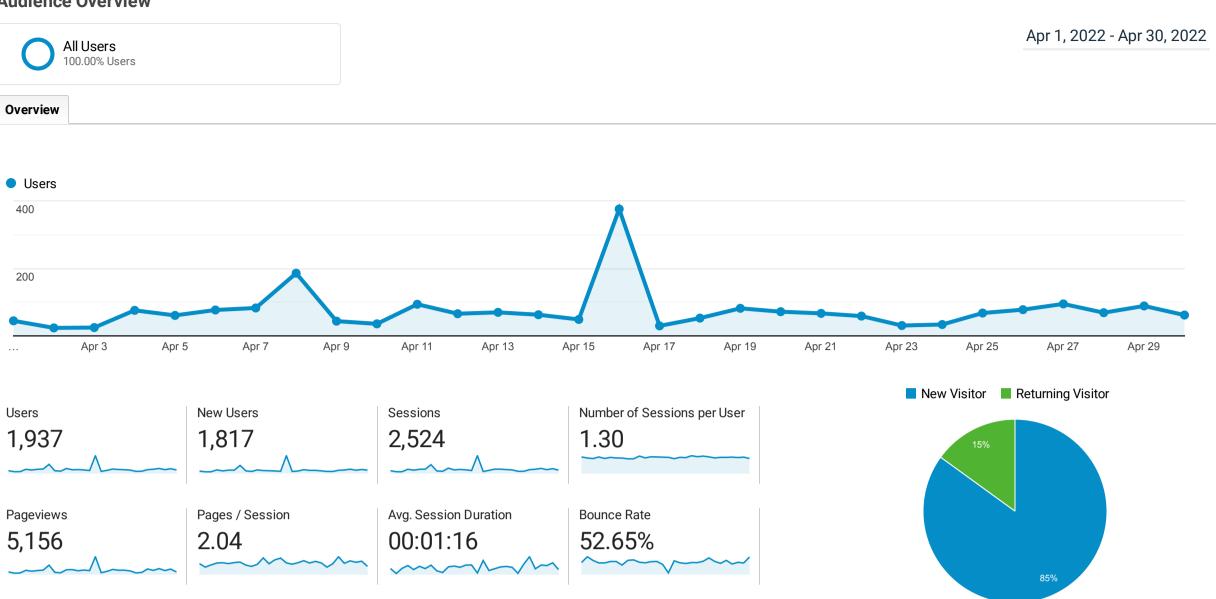
 Verdant
 </tr





Verdant Health Analytics Master View ...

Audience Overview



City	Users	% Users
1. Seattle	225	11.27%
2. (not set)	218	10.92%
3. Everett	107	5.36%
4. Lynnwood	66	3.30%
5. Edmonds	46	2.30%
6. Des Moines	39	1.95%
7. Quincy	37	1.85%
8. Marysville	29	1.45%
9. Cheyenne	27	1.35%
10. North Creek	26	1.30%